FLATLAND SKI ASSOCIATION

ANNUAL RACE RESULTS							
Place	CLUB	W-ICR	M-ICR	SCR	RELAY	Novice	TOTAL
1	4-TLS	849	718	349	500	50	2466
2	3-OKC	728	823	438	365	50	2403
3	7-KCS	785	828	253	405	45	2316
4	1-CRN	587	894	361	450	5	2297
5	9-WCH	246	530	0	328	5	1109
6	5-TOP	100	421	77	266	15	878
7	6-OMH	100	410	100	239	0	849
8	2-COL	72	314	167	295	0	849
9	8-STL	161	175	0	0	0	336

256 256

Club	Code	Club Race Chairs	ICR	SCR	Novice
Cornhuskers	1-CRN	Nick McElain	45	6	1
Columbia	2-COL	Ron Lueck	9	2	0
Oklahoma City	3-OKC	Todd Whitaker	36	15	10
Tulsa	4-TLS	Dick Watts	49	6	10
Topeka	5-TOP	Rowley Tedlock	10	1	3
Omaha	6-OMH	Teri Hammon	11	1	0
Kansas City	7-KCS	Daphne Reitz	39	3	9
Saint Louis	8-STL	Candy Girth	6	0	0
Wichita	9-WCH	Herb Schnoetzinger	16	0	1
		Sub-total	221	34	34
		Total			289

CLUB RACE CHAIRS

The FSA Annual Event results approved by club chairs:

Columbia Jack Kramer

Cornhuskers NM - CRN

Kansas City Daphne Reitz

Oklahoma City

Omaha Teri Hammon

Saint Louis Candy Girth

Topeka R. Tedlock

Tulsa

Wichita Herb Schnoetzinger

2015
~~2014~~ **FSA RACE DIRECTOR:**

Bill Neer Date: 1/31/15

2015 FSA Open Race

Bib	Last Name	First Name	Ski Club	1st Run	2nd Run	Fastest Time
410	White	David	Kansas City Ski Club	27.60	27.54	27.54
426	Stolarsky	Oleg	Kansas City Ski Club	27.55	29.08	27.55
418	Bockhorn	Charles	Kansas City Ski Club	31.04	30.41	30.41
416	Gonzales	Alfred	Kansas City Ski Club	31.37	31.74	31.37
413	Russo	Robert	Tulsa Ski Club	31.38	31.99	31.38
409	Tevis	Kip	Kansas City Ski Club	DSQ	32.40	32.40
402	Williams	Mike	Cornhuskers Ski Club	32.52	33.93	32.52
424	Ernst	Steve	Columbia Ski Club	33.34	34.27	33.34
447	Whitaker	Todd	Oklahoma City Ski Club	33.72	DSQ	33.72
412	Walters	Rett	Topeka Ski Club	34.27	34.88	34.27
445	Lueck	Ron	Columbia Ski Club	34.29	41.17	34.29
434	Wood	Russ	Oklahoma City Ski Club	34.46	35.31	34.46
401	Minson	Linda	Kansas City Ski Club	34.71	37.12	34.71
432	Wood	Charles	Oklahoma City Ski Club	34.99	37.97	34.99
406	Starr	Tom	Cornhuskers Ski Club	35.05	35.64	35.05
404	Norbury	James	Kansas City Ski Club	35.52	36.98	35.52
405	Simpson	Wayne	Cornhuskers Ski Club	35.86	37.52	35.86
403	Nees	Bill	Kansas City Ski Club	DSQ	35.91	35.91
417	Gavin	Chris	Tulsa Ski Club	35.99	36.55	35.99
442	Simpson	Lori	Cornhuskers Ski Club	36.04	49.58	36.04
428	Todd	Shannon	Tulsa Ski Club	36.63	37.75	36.63
422	Pearson	Robert	Tulsa Ski Club	37.00	37.97	37.00
433	Roberts	Robin	Oklahoma City Ski Club	37.18	39.53	37.18
427	Bintz	Phil	Omaha Ski Club	37.29	39.96	37.29
414	Hayes	William	Saint Louis Ski Club	37.53	39.03	37.53

2015 FSA Open Race

Bib	Last Name	First Name	Ski Club	1st Run	2nd Run	Fastest Time
Intermediate						
408	Bert	Harold	Kansas City Ski Club	37.60	39.70	37.60
435	Branum	Scott	Wichita Ski Club	38.90	37.91	37.91
446	Parker	Russell	Oklahoma City Ski Club	38.57	DSQ	38.57
421	Hull	William	Tulsa Ski Club	39.09	43.02	39.09
415	Hayes	Judy	Saint Louis Ski Club	39.15	39.98	39.15
411	Kmiec	Cindy	Tulsa Ski Club	DNF	39.41	39.41
436	Branum	Larry	Wichita Ski Club	39.48	DSQ	39.48
407	Anderson	Hollis	Cornhuskers Ski Club	39.56	42.37	39.56
419	Oleson	Laura	Kansas City Ski Club	39.85	39.76	39.76
423	Gredell	Dennis	Kansas City Ski Club	39.82	DSQ	39.82
448	Wine	Patrick	Oklahoma City Ski Club	40.03	41.14	40.03
443	Bosarge	David	Wichita Ski Club	40.53	40.95	40.53
437	Williams	Amber	Tulsa Ski Club	40.99	41.14	40.99
431	Herring	Mary	Kansas City Ski Club	41.25	41.05	41.05
440	Elsberry	Gene	Tulsa Ski Club	DSQ	41.08	41.08
425	Sprock	Bryan	Columbia Ski Club	42.98	41.49	41.49
429	Arney	Mary	Kansas City Ski Club	42.85	42.23	42.23
438	Williams	Don	Tulsa Ski Club	DSQ	43.04	43.04
430	Dominy	Jim	Tulsa Ski Club	43.75	45.91	43.75
439	Watts	Richard	Tulsa Ski Club	44.10	45.77	44.10
420	Moser	Lewis	Tulsa Ski Club	DSQ	44.32	44.32
441	Makar	Marcus	Tulsa Ski Club	64.47	51.34	51.34
449	Stacey	Richard	Oklahoma City Ski Club	52.64	53.39	52.64
444	Sommer	Frank	Tulsa Ski Club	DSQ	DNS	#N/A
450	Miranov	Jason	Oklahoma City Ski Club	DSQ	DNS	#N/A
451	Berge	Tyler	Oklahoma City Ski Club	DNS	DNS	#N/A

Novice

SHOW	POINTS	BIB	CLASS	CLUB	NAME
1		1	Novice	1-CRN	Brant
1		2	Novice	3-OKC	Berge
1		3	Novice	3-OKC	Clayton
1		4	Novice	3-OKC	Jones
1		5	Novice	3-OKC	Miranov
1		6	Novice	3-OKC	Stickler
1		7	Novice	3-OKC	Tomlinson
1		8	Novice	3-OKC	Todd
1		9	Novice	3-OKC	Waltor
1		10	Novice	3-OKC	Bertrand
1		11	Novice	3-OKC	Cox
1		12	Novice	4-TLS	McQuary
1		13	Novice	4-TLS	Willams
1		14	Novice	4-TLS	Hillhouse
1		15	Novice	4-TLS	Odell
1		16	Novice	4-TLS	Russo
1		17	Novice	4-TLS	Chandler
1		18	Novice	4-TLS	Ellis
1		19	Novice	4-TLS	Todd
1		20	Novice	4-TLS	Stubbfield
1		21	Novice	4-TLS	Aduddell
1		22	Novice	5-TOP	Wenrich
1		23	Novice	5-TOP	Betsworth
1		24	Novice	5-TOP	Hischke
1		25	Novice	7-KCS	Reitz
1		26	Novice	7-KCS	Wooten
1		27	Novice	7-KCS	Baker
1		28	Novice	7-KCS	Keesler
1		29	Novice	7-KCS	La Rue
1		30	Novice	7-KCS	Everoski
1		31	Novice	7-KCS	Siegfried
1		32	Novice	7-KCS	Kalny
1		33	Novice	7-KCS	Gilliland
1		34	Novice	9-WCH	Gray

TEAM	Pts.
1-CRN	5
2-COL	0
3-OKC	50
4-TLS	50
5-TOP	15
6-OMH	0
7-KCS	45
8-STL	0
9-WCH	5

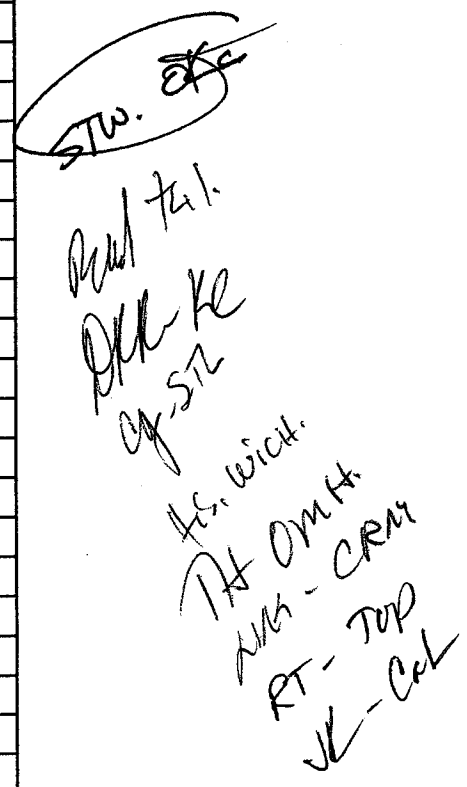

Team Relay Race

HEAT	CLUB	NAMES	TEAM	LEG	LAP Time	Cum. Time
1	1-CRN	Marty Barge	1	1	01:52.5	01:52.5
1	1-CRN	Mike Williams	1	2	01:52.5	01:52.5
1	1-CRN	Laura Williams	1	3	01:52.5	01:52.5
1	1-CRN	Jon Morgan	1	4	01:52.5	01:52.5
1	2-COL	Peter Duchrow	1	1	02:05.16	02:05.16
1	2-COL	Bryan Sprock	1	2	02:05.16	02:05.16
1	2-COL	Becky Hutton	1	3	02:05.16	02:05.16
1	2-COL	Jim Quinn	1	4	02:05.16	02:05.16
1	3-OKC	Robin Roberts	1	1	DNF	DNF
1	3-OKC	Todd Whitaker	1	2	DNF	DNF
1	3-OKC	Chris Rose	1	3	DNF	DNF
1	3-OKC	David Clayton	1	4	DNF	DNF
2	4-TLS	Don Williams	1	1	01:50.87	01:50.87
2	4-TLS	Cody Skaftson	1	2	01:50.87	01:50.87
2	4-TLS	Dave Kelley	1	3	01:50.87	01:50.87
2	4-TLS	Kris Ellis	1	4	01:50.87	01:50.87
2	5-TOP	Gary Rhoades	1	1	02:12.60	02:12.60
2	5-TOP	Jerry Lorimer	1	2	02:12.60	02:12.60
2	5-TOP	Michael Young	1	3	02:12.60	02:12.60
2	5-TOP	Sonia Betsworth	1	4	02:12.60	02:12.60
2	6-OMH	Teri Hammon	1	1	02:19.19	02:19.19
2	6-OMH	Joe Reitman	1	2	02:19.19	02:19.19
2	6-OMH	Dave Burden	1	3	02:19.19	02:19.19
2	6-OMH	Kyle Burden	1	4	02:19.19	02:19.19
3	7-KCS	Sarah Hemme	1	1	02:06.30	02:06.30
3	7-KCS	Oleg Stolarsky	1	2	02:06.30	02:06.30
3	7-KCS	Alan Hood	1	3	02:06.30	02:06.30
3	7-KCS	Felix Hernandez	1	4	02:06.30	02:06.30
3	9-WCH	Jim Mears	1	1	01:54.10	01:54.10
3	9-WCH	Mitchell Mears	1	2	01:54.10	01:54.10
3	9-WCH	Lessie Gray	1	3	01:54.10	01:54.10
3	9-WCH	Jack Keltz	1	4	01:54.10	01:54.10
3	1-CRN	Jon Springer	1	1	02:05.33	02:05.33
3	1-CRN	Kristen Simpson	1	2	02:05.33	02:05.33
3	1-CRN	Nicole Slaughter	1	3	02:05.33	02:05.33
3	1-CRN	Charvak Karpe	1	4	0.001451	02:05.33

Team	PL	Pts
1-CRN	2	450
2-COL	6	295
3-OKC	4	365
4-TLS	1	500
5-TOP	7	266
6-OMH	8	239
7-KCS	3	405
8-STL		
9-WCH	5	328

Saw OKC
Dw- Tol.
H.S. wicket.
At OMH
NM crew
RT - Top
JK - COL
CK - STL
DM-KC

4	2-OKC	Tyler Berge	2	1	01:53.90	01:53.90
4	2-OKC	Patrick Wine	2	2	01:53.90	01:53.90
4	2-OKC	Hannah Tomlison	2	3	01:53.90	01:53.90
4	2-OKC	Jason Miranov	2	4	01:53.90	01:53.90
4	4-TLS	Darren Aduddell	2	1	02:05.47	02:05.47
4	4-TLS	Brandon McQuary	2	2	02:05.47	02:05.47
4	4-TLS	Wendell Hillhouse	2	3	02:05.47	02:05.47
4	4-TLS	Becky Chandler	2	4	02:05.47	02:05.47
4	7-KCS	Selinger Gina	2	1	01:53.71	01:53.71
4	7-KCS	Gredell Dennis	2	2	01:53.71	01:53.71
4	7-KCS	Ryan Lewis	2	3	01:53.71	01:53.71
4	7-KCS	Blake Hoffmeyer	2	4	0.001316	01:53.71

Dw-tul
H.S. Wich.
TH OMH
NM CRM
RT-TOP
JK-COL
Cy-STL

Crested Butte

SB A **Womens**

3					Handicap	5	5	R Par	B Par		
3					Time	22.66	23.00	21.58	21.9		
						RED	**BLUE**	**RED**	**BLUE**	**BEST**	**NASTAR**
PLACE	POINTS	BIB	CLASS	TEAM	NAME	TIME	TIME	R HDCP	B HDCP	**HDCP**	**MEDAL**
1	6	339	S-F1	7-KCS	Sarah Hemme	DNS	30.26		38.17	38.17	
2	3	335	S-F1	1-CRN	Kristen Simpson	30.56	DNS	41.61		41.61	
3	1	338	S-F1	1-CRN	Lori Simpson	DNS	57.06		160.55	160.55	

	Team	Club
1-CRN	4	90
2-COL	0	0
3-OKC	0	0
4-TLS	0	0
5-TOP	0	0
6-OMH	0	0
7-KCS	6	100
8-STL	0	0
9-WCH	0	0

DW-TUL
Cy-STL
HS-WICH.
NM-CRN
TH OMH
RT-TOP
JK-COL
[illegible]-KC

SB B **Womens**

4					Handicap	5	5	R Par	B Par			
3					Time	22.66	23.00	21.58	21.9			
						RED	**BLUE**	**RED**	**BLUE**	**BEST**	**NASTAR**	
PLACE	POINTS	BIB	CLASS	TEAM	NAME	TIME	TIME	R HDCP	B HDCP	**HDCP**	**MEDAL**	
1	8	332	S-F2	3-OKC	Stephanie Fields	42.94	DNS	98.98		98.98		
2	5	331	S-F2	3-OKC	Robin Roberts	47.20	55.14	118.72	151.78	118.72		
3	2	330	S-F2	2-COL	Becky Hutton	60.59	58.43	180.77	166.80	166.80		
	1	334	S-F2	3-OKC	Elizabeth Wood	72.91	DNS	237.86		237.86		

	Team	Club
1-CRN	0	0
2-COL	2	90
3-OKC	14	100
4-TLS	0	0
5-TOP	0	0
6-OMH	0	0
7-KCS	0	0
8-STL	0	0
9-WCH	0	0

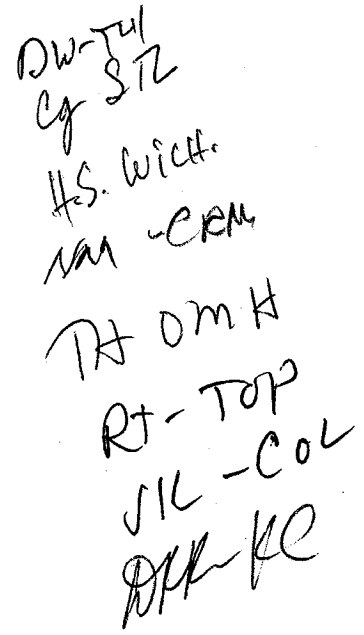

SB C **Womens**

1					Handicap	5	5	R Par	B Par			
3					Time	22.66	23.00	21.58	21.9			
PLACE	POINTS	BIB	CLASS	TEAM	NAME	**RED** TIME	**BLUE** TIME	**RED** R HDCP	**BLUE** B HDCP	**BEST HDCP**	**NASTAR MEDAL**	
1	2	999	S-F3	1-ADM	Par Placeholder	DNS	50.23		129.34	129.34		

	Team	Club
1-CRN	0	0
2-COL	0	0
3-OKC	0	0
4-TLS	0	0
5-TOP	0	0
6-OMH	0	0
7-KCS	0	0
8-STL	0	0
9-WCH	0	0

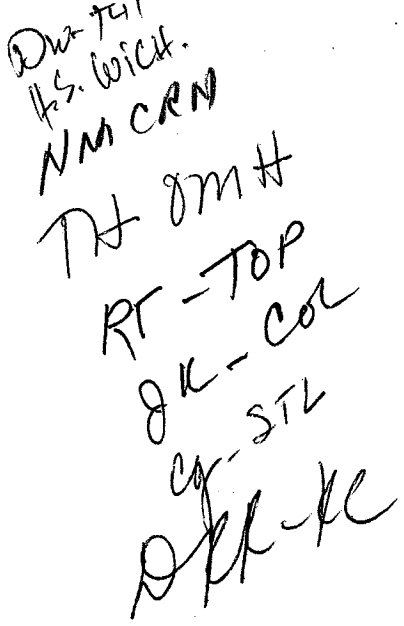

SB	D	Womens											
0						Handicap	5	5	R Par	B Par			
3			NO Racers			Time	22.66	23.00	21.58	21.9			
							RED	**BLUE**	**RED**	**BLUE**	**BEST**	**NASTAR**	
PLACE	POINTS	BIB	CLASS	TEAM	NAME		TIME	TIME	R HDCP	B HDCP	**HDCP**	**MEDAL**	Team Club

1-CRN	0
2-COL	0
3-OKC	0
4-TLS	0
5-TOP	0
6-OMH	0
7-KCS	0
8-STL	0
9-WCH	0

DW-Tal
H.S. Wich.
W/M CRN
Rt OMH
RT-TOP
DK-COL
Cy-STL
DRK-KC

17-20 Womens

1					Handicap	5	5	R Par	B Par					
3					Time	28.55	30.00	27.19	28.57					
						RED	**BLUE**	**RED**	**BLUE**	**BEST**	**NASTAR**			
PLACE	POINTS	BIB	CLASS	TEAM	NAME	TIME	TIME	R HDCP	B HDCP	**HDCP**	**MEDAL**		Team	Club
1	2	294	F17	3-OKC	Elizabeth Bertrand	36.37	37.61	33.76	31.64	31.64		1-CRN	0	0
												2-COL	0	0
												3-OKC	2	100
												4-TLS	0	0
												5-TOP	0	0
												6-OMH	0	0
												7-KCS	0	0
												8-STL	0	0
												9-WCH	0	0

DW-TUL
S.TW OKC
H.S. WICH.
NM-CRN
TH OMH
RT-TOP
JK-COL
[illegible]-STL
[illegible]

21-29 Womens

3					Handicap	5	5	R Par	B Par		
3					Time	28.55	30.00	27.19	28.57		
PLACE	POINTS	BIB	CLASS	TEAM	NAME	**RED** TIME	**BLUE** TIME	**RED** R HDCP	**BLUE** B HDCP	**BEST HDCP**	**NASTAR MEDAL**
1	6	292	F21	4-TLS	Hjorny Skaftson	39.98	37.16	47.04	30.07	30.07	
2	3	289	F21	1-CRN	Nicole Slaughter	39.98	41.43	47.04	45.01	45.01	
3	1	290	F21	4-TLS	Simone Mullinex	42.77	DNS	57.30		57.30	

	Team	Club
1-CRN	3	90
2-COL	0	0
3-OKC	0	0
4-TLS	7	100
5-TOP	0	0
6-OMH	0	0
7-KCS	0	0
8-STL	0	0
9-WCH	0	0

DW-TYL
STW OKC
HS-WICH.
NM-CRN
TH OMH
RT-TOP
J-COL
CY-STL
DRL-KC

30-34 Womens

3					Handicap	5	5	R Par	B Par			
3					Time	28.55	30.00	27.19	28.57			
PLACE	POINTS	BIB	CLASS	TEAM	NAME	**RED** TIME	**BLUE** TIME	**RED** R HDCP	**BLUE** B HDCP	**BEST HDCP**	**NASTAR MEDAL**	
1	6	288	F30	4-TLS	Amber Williams	35.61	34.32	30.97	20.13	20.13		
2	3	286	F30	1-CRN	Kristen Simpson	35.83	35.03	31.78	22.61	22.61		
3	1	287	F30	3-OKC	Hillary Stickler	37.05	35.33	36.26	23.66	23.66		

	Team	Club
1-CRN	3	90
2-COL	0	0
3-OKC	1	81
4-TLS	6	100
5-TOP	0	0
6-OMH	0	0
7-KCS	0	0
8-STL	0	0
9-WCH	0	0

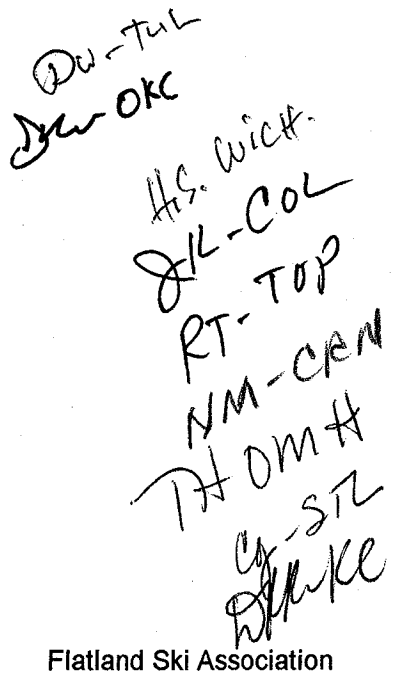

35-39 Womens

4					Handicap	5	5	R Par	B Par		
3					Time	28.55	30.00	27.19	28.57		
						RED	**BLUE**	**RED**	**BLUE**	**BEST**	**NASTAR**
PLACE	POINTS	BIB	CLASS	TEAM	NAME	TIME	TIME	R HDCP	B HDCP	**HDCP**	**MEDAL**
1	8	279	F35	1-CRN	Lori Simpson	30.12	56.64	10.78	98.25	10.78	
2	5	284	F35	1-CRN	Jenny Springer	34.13	34.90	25.52	22.16	22.16	
3	2	285	F35	7-KCS	Brooke Fridley	39.27	38.61	44.43	35.14	35.14	
	1	283	F35	7-KCS	Irina Stolarsky	68.61	66.91	152.34	134.20	134.20	

	Team	Club
1-CRN	13	100
2-COL	0	0
3-OKC	0	0
4-TLS	0	0
5-TOP	0	0
6-OMH	0	0
7-KCS	3	90
8-STL	0	0
9-WCH	0	0

DV - TUL
NM - CRM
TH OMH
RT - TOP
JK - COL
H.S. WICH.
CJ - STL
DM - KC
STW OKC

40-44 Womens

7					Handicap	5	5	R Par	B Par		
3					Time	28.55	30.00	27.19	28.57		
						RED	**BLUE**	**RED**	**BLUE**	**BEST**	**NASTAR**
PLACE	POINTS	BIB	CLASS	TEAM	NAME	TIME	TIME	R HDCP	B HDCP	**HDCP**	**MEDAL**
1	7	278	F40	7-KCS	Daphne Reitz	37.86	38.33	39.24	34.16	34.16	
2	4	280	F40	3-OKC	Stefanie Fields	37.54	38.67	38.07	35.35	35.35	
3	1	275	F40	7-KCS	Gina Selinger	37.26	DNF	37.04		37.04	
	1	273	F40	3-OKC	Melanie Light	44.13	41.02	62.30	43.58	43.58	
	1	276	F40	3-OKC	Kelli Kinnamon	54.90	DNS	101.91		101.91	
	1	274	F40	4-TLS	Piper Messimore	64.50	DNS	137.22		137.22	
	1	277	F40	4-TLS	Shantana Allen	DSQ	74.52		160.83	160.83	

	Team	Club
1-CRN	0	0
2-COL	0	0
3-OKC	6	90
4-TLS	2	81
5-TOP	0	0
6-OMH	0	0
7-KCS	8	100
8-STL	0	0
9-WCH	0	0

NM- CRN
TH OMH
RT-TOP
JA-COL
H.S. WICH.
Cy-STL
DM KC
STW OKC
DW-TUL

45-49 Womens

6					Handicap	5	5	R Par	B Par				
3					Time	28.55	30.00	27.19	28.57				
PLACE	POINTS	BIB	CLASS	TEAM	NAME	**RED** TIME	**BLUE** TIME	**RED** R HDCP	**BLUE** B HDCP	**BEST HDCP**	**NASTAR MEDAL**		
1	6	272	F45	4-TLS	Cindy Sellstrom	29.00	DNS	6.66		6.66			
2	3	263	F45	3-OKC	Robin Roberts	32.26	32.83	18.65	14.91	14.91			
3	1	264	F45	4-TLS	Cindy Kmiec	37.52	33.35	37.99	16.73	16.73			
	1	269	F45	7-KCS	Kathleen Ambrosio	37.04	34.32	36.23	20.13	20.13			
	1	268	F45	4-TLS	Katie Roberts	37.49	34.90	37.88	22.16	22.16			
	1	266	F45	4-TLS	Teresa Bacon	42.46	DNS	56.16		56.16			

	Team	Club
1-CRN	0	0
2-COL	0	0
3-OKC	3	90
4-TLS	9	100
5-TOP	0	0
6-OMH	0	0
7-KCS	1	81
8-STL	0	0
9-WCH	0	0

NM - CRN
DW - TUL
THOMH
RT - TOP
JK - COL
H.S. with
Cy - STL
STW OKC

50-54 Womens

9					Handicap	5	5	R Par	B Par					
3					Time	28.55	30.00	27.19	28.57					
						RED	**BLUE**	**RED**	**BLUE**	**BEST**	**NASTAR**			
PLACE	POINTS	BIB	CLASS	TEAM	NAME	TIME	TIME	R HDCP	B HDCP	**HDCP**	**MEDAL**		Team	Club
1	9	251	F50	7-KCS	Anne Kerber	32.76	30.59	20.49	7.07	7.07		1-CRN	2	81
2	6	258	F50	3-OKC	Laura Custer	33.95	35.74	24.86	25.10	24.86		2-COL	0	0
3	3	261	F50	3-OKC	Laurie Harrington	36.01	36.28	32.44	26.99	26.99		3-OKC	11	100
	1	256	F50	3-OKC	Susan Jones	35.73	38.93	31.41	36.26	31.41		4-TLS	1	72
	1	255	F50	7-KCS	Christine White	41.61	38.71	53.03	35.49	35.49		5-TOP	0	0
	1	254	F50	4-TLS	Cyndi Kracke	39.28	DNS	44.46		44.46		6-OMH	0	0
	1	260	F50	3-OKC	Kim Sparks	44.06	41.57	62.04	45.50	45.50		7-KCS	10	90
	1	252	F50	1-CRN	Teresa Ingram	44.83	41.77	64.88	46.20	46.20		8-STL	0	0
	1	247	F50	1-CRN	Laura Williams	70.78	54.45	160.32	90.58	90.58		9-WCH	0	0

NM - CRN
DU - TLL
TH OMH
RT - TOP
JK - COL
H.S. WICH.
cy - STL
[illegible]
JW OKC

55-59 Womens

12					Handicap	5	5	R Par	B Par					
3					Time	28.55	30.00	27.19	28.57					
PLACE	POINTS	BIB	CLASS	TEAM	NAME	**RED** TIME	**BLUE** TIME	**RED** R HDCP	**BLUE** B HDCP	**BEST HDCP**	**NASTAR MEDAL**		Team	Club
1	12	234	F55	6-OMH	Teri Hammon	32.00	32.74	17.69	14.60	14.60		1-CRN	3	64
2	9	236	F55	9-WCH	Mary Spitzenberger	35.85	32.98	31.85	15.44	15.44		2-COL	0	0
3	6	246	F55	7-KCS	Peggy Rose	40.30	37.09	48.22	29.82	29.82		3-OKC	0	0
	3	243	F55	7-KCS	Katherine Barry	42.01	37.35	54.51	30.73	30.73		4-TLS	4	72
	1	233	F55	4-TLS	Kelley Phillips	43.10	39.04	58.51	36.65	36.65		5-TOP	0	0
	1	241	F55	1-CRN	Judy Luedtke	41.42	40.13	52.34	40.46	40.46		6-OMH	13	100
	1	244	F55	4-TLS	Leslie Mullinax	49.50	45.72	82.05	60.03	60.03		7-KCS	9	85.5
	1	231	F55	1-CRN	RebeccaRundlett Starr	47.85	49.60	75.98	73.61	73.61		8-STL	0	0
	1	238	F55	4-TLS	Dana Gray	57.65	DNS	112.03		112.03		9-WCH	9	85.5
	1	239	F55	6-OMH	Judith Gray	58.00	DNS	113.31		113.31				
	1	242	F55	4-TLS	Kathy Helbert	75.00	DNS	175.84		175.84				
	1	237	F55	1-CRN	Becky Akert	84.06	87.14	209.16	205.01	205.01				

DW-TLL
NM-CRN
TL OMH
RT-TOP
JK-COL
H.S. WICH.
CJ-STL
STW-OKC

60-64 Womens

15					Handicap	5	5	R Par	B Par					
3					Time	28.55	30.00	27.19	28.57					
						RED	**BLUE**	**RED**	**BLUE**	**BEST**	**NASTAR**			
PLACE	POINTS	BIB	CLASS	TEAM	NAME	TIME	TIME	R HDCP	B HDCP	**HDCP**	**MEDAL**		Team	Club
1	15	216	F60	7-KCS	Linda Minson	30.03	29.67	10.45	3.85	3.85		1-CRN	10	90
2	12	226	F60	7-KCS	Laura Oleson	31.62	32.04	16.29	12.15	12.15		2-COL	0	0
3	9	213	F60	1-CRN	Patsy Meyer	33.50	33.37	23.21	16.80	16.80		3-OKC	2	76.5
	6	222	F60	7-KCS	Mary Herring	39.37	33.65	44.80	17.78	17.78		4-TLS	2	76.5
	3	225	F60	7-KCS	Kathy Peironnet	39.46	34.89	45.13	22.12	22.12		5-TOP	0	0
	1	229	F60	7-KCS	Mary Arney	36.47	35.18	34.13	23.14	23.14		6-OMH	0	0
	1	215	F60	4-TLS	Janice Hiatt	37.63	35.48	38.40	24.19	24.19		7-KCS	39	100
	1	221	F60	4-TLS	Carol Kjelstad	38.88	35.77	42.99	25.20	25.20		8-STL	1	60.5
	1	219	F60	1-CRN	Kathy Campbell	37.54	37.33	38.07	30.66	30.66		9-WCH	1	60.5
	1	218	F60	9-WCH	Tatyana Bobrova	37.82	43.21	39.10	51.24	39.10				
	1	227	F60	7-KCS	Boguslawa Sochacka	44.15	41.27	62.38	44.45	44.45				
	1	230	F60	7-KCS	Marya Schott	43.27	42.17	59.14	47.60	47.60				
	1	217	F60	8-STL	Mary Hartman	45.75	45.27	68.26	58.45	58.45				
	1	220	F60	3-OKC	Nilgun Sezgin	43.68	45.33	60.65	58.66	58.66				
	1	214	F60	3-OKC	Janie Hlinicky	68.70	DNS	152.67		152.67				

DW-TUL
NM-CRN
TH OMH
RT-TOP
JR-COL
H.S. WICH.
CY-STL
DK-KC
OKC-DW

65-69 Womens

6					Handicap	5	5	R Par	B Par				
3					Time	28.55	30.00	27.19	28.57				
PLACE	POINTS	BIB	CLASS	TEAM	NAME	**RED** TIME	**BLUE** TIME	**RED** R HDCP	**BLUE** B HDCP	**BEST HDCP**	**NASTAR MEDAL**		
1	6	208	F65	8-STL	Judy Hayes	32.97	33.69	21.26	17.92	17.92			
2	3	205	F65	4-TLS	Gwen Moudry	35.34	34.13	29.97	19.46	19.46			
3	1	209	F65	4-TLS	Lynda Constantine	37.61	50.05	38.32	75.18	38.32			
	1	207	F65	7-KCS	Nancy Cochran	46.06	44.82	69.40	56.88	56.88			
	1	204	F65	2-COL	Cindy Deegan	53.55	55.76	96.95	95.17	95.17			
	1	203	F65	1-CRN	Bernie Hotovy	58.95	63.61	116.81	122.65	116.81			

Team	Club	
1-CRN	1	72.3
2-COL	1	72.3
3-OKC	0	0
4-TLS	4	90
5-TOP	0	0
6-OMH	0	0
7-KCS	1	72.3
8-STL	6	100
9-WCH	0	0

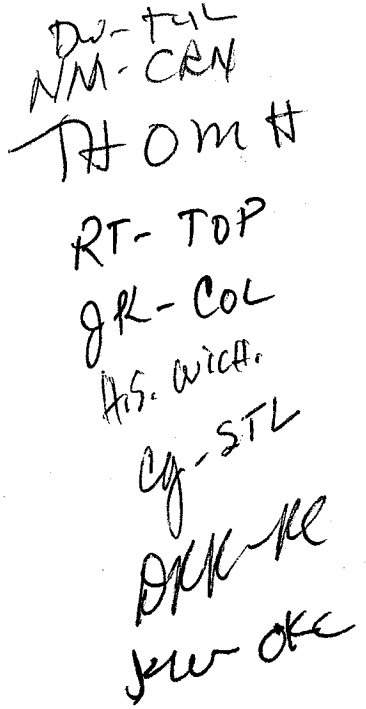

70-74 Womens

5					Handicap	5	5	R Par	B Par			
3					Time	28.55	30.00	27.19	28.57			
PLACE	POINTS	BIB	CLASS	TEAM	NAME	**RED** TIME	**BLUE** TIME	**RED** R HDCP	**BLUE** B HDCP	**BEST HDCP**	**NASTAR MEDAL**	
1	10	199	F70	5-TOP	Joni Thompson	32.97	DSQ	21.26		21.26		
2	7	198	F70	3-OKC	Elizabeth Wood	33.43	DSQ	22.95		22.95		
3	4	201	F70	5-TOP	Joan Brown	43.45	45.55	59.80	59.43	59.43		
	1	211	F70	4-TLS	Janice Bowman	57.27	50.09	110.63	75.32	75.32		
	1	202	F70	7-KCS	Debbie Bagby	61.36	70.05	125.67	145.19	125.67		

Team	Club	
1-CRN	0	0
2-COL	0	0
3-OKC	7	90
4-TLS	1	76.5
5-TOP	14	100
6-OMH	0	0
7-KCS	1	76.5
8-STL	0	0
9-WCH	0	0

DW - TLC
NM - CRCN
TH OMH
RT - TOR
JR - COL
H.S. WICH.
CJ - STL
DBK KC
JW OKC

75-79 Womens

4					Handicap	5	5	R Par	B Par			
3					Time	28.55	30.00	27.19	28.57			
PLACE	POINTS	BIB	CLASS	TEAM	NAME	**RED** TIME	**BLUE** TIME	**RED** R HDCP	**BLUE** B HDCP	**BEST HDCP**	**NASTAR MEDAL**	
1	8	193	F75	3-OKC	Linda Wells	39.00	55.39	43.44	93.87	43.44		
2	5	196	F75	3-OKC	Dolores Hopeman	48.91	50.02	79.88	75.08	75.08		
3	2	195	F75	7-KCS	Shirley Gomerdinger	63.06	71.32	131.92	149.63	131.92		
	1	194	F75	4-TLS	Gwen Kearns	80.46	DNS	195.92		195.92		

Team	Club	
1-CRN	0	0
2-COL	0	0
3-OKC	13	100
4-TLS	1	81
5-TOP	0	0
6-OMH	0	0
7-KCS	2	90
8-STL	0	0
9-WCH	0	0

SW - TLS
NM - CRN
TN OMH
RT - TOP
8K - COL
H.S. Wichita
4 STL
OKC
JGW OKC

80-84 Womens

1					Handicap	5	5	R Par	B Par			
3					Time	28.55	30.00	27.19	28.57			
PLACE	POINTS	BIB	CLASS	TEAM	NAME	**RED** TIME	**BLUE** TIME	**RED** R HDCP	**BLUE** B HDCP	**BEST HDCP**	**NASTAR MEDAL**	
1	2	192	F80	9-WCH	Nancy Myers	86.77	DNS	219.12		219.12		

	Team	Club
1-CRN	0	0
2-COL	0	0
3-OKC	0	0
4-TLS	0	0
5-TOP	0	0
6-OMH	0	0
7-KCS	0	0
8-STL	0	0
9-WCH	2	100

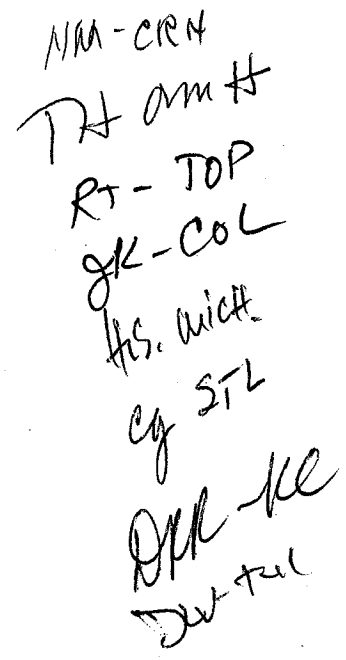

85-89 Womens

0
3

NO Racers

						Handicap	5	5	R Par	B Par		
						Time	28.55	30.00	27.19	28.57		
							RED	**BLUE**	**RED**	**BLUE**	**BEST**	**NASTAR**
PLACE	POINTS	BIB	CLASS	TEAM	NAME		TIME	TIME	R HDCP	B HDCP	**HDCP**	**MEDAL**

Team	Club
1-CRN	0
2-COL	0
3-OKC	0
4-TLS	0
5-TOP	0
6-OMH	0
7-KCS	0
8-STL	0
9-WCH	0

DW-tul
MM-CRM
RT OMH
RT-TOP
JK-COL
Hs. wich.
Cy STL

Crested Butte

SB A	Mens													
9					Handicap	5	5	R Par	B Par					
3					Time	22.66	23.00	21.58	21.9					
						RED	**BLUE**	**RED**	**BLUE**	**BEST**	**NASTAR**			
PLACE	POINTS	BIB	CLASS	TEAM	NAME	TIME	TIME	R HDCP	B HDCP	**HDCP**	**MEDAL**		Team	Club
1	9	322	S-M1	6-OMH	Kyle Burden	24.56	25.12	13.81	14.70	13.81		1-CRN	6	81
2	6	319	S-M1	1-CRN	Jon Springer	28.03	25.44	29.89	16.16	16.16		2-COL	0	0
3	3	329	S-M1	3-OKC	Joshua Stacey	DSQ	26.77		22.24	22.24		3-OKC	7	90
	1	321	S-M1	4-TLS	Cody Watts	29.51	37.50	36.75	71.23	36.75		4-TLS	2	72
	1	323	S-M1	3-OKC	Jacob Cox	32.64	30.13	51.25	37.58	37.58		5-TOP	0	0
	1	325	S-M1	3-OKC	Tyler Todd	33.29	34.51	54.26	57.58	54.26		6-OMH	9	100
	1	320	S-M1	3-OKC	Jesse Cox	34.49	34.22	59.82	56.26	56.26		7-KCS	0	0
	1	324	S-M1	4-TLS	Cody Strait	41.34	35.90	91.57	63.93	63.93		8-STL	0	0
	1	328	S-M1	3-OKC	Luke Reichert	41.21	36.27	90.96	65.62	65.62		9-WCH	0	0

DW - TUL
NM - CRN
TH OMH
RT - TOP
JK - COL
H.S. Wich.
cy STL
DRR - KC

SB B **Mens**

5					Handicap	5	5	R Par	B Par		
3					Time	22.66	23.00	21.58	21.9		
PLACE	POINTS	BIB	CLASS	TEAM	NAME	**RED** TIME	**BLUE** TIME	**RED** R HDCP	**BLUE** B HDCP	**BEST HDCP**	**NASTAR MEDAL**
1	10	313	S-M2	4-TLS	Don Williams	24.67	24.67	14.32	12.65	12.65	
2	7	316	S-M2	3-OKC	Chris Rose	27.12	25.80	25.67	17.81	17.81	
3	4	314	S-M2	7-KCS	Ryan Lewis	27.88	29.02	29.19	32.51	29.19	
	1	312	S-M2	3-OKC	Caleb Henderson	35.25	28.83	63.35	31.64	31.64	
	1	315	S-M2	3-OKC	Thomas Driscoll	34.77	30.67	61.12	40.05	40.05	

Team	Club	
1-CRN	0	0
2-COL	0	0
3-OKC	9	90
4-TLS	10	100
5-TOP	0	0
6-OMH	0	0
7-KCS	4	81
8-STL	0	0
9-WCH	0	0

DW-TuL
NM-CRN
TN OM H
H.S. WICH.
Cy STL
~~RL Col~~
RT TOP
JK-COL
DK-KC

Crested Butte

SB C	Mens										
6					Handicap	5	5	R Par	B Par		
3					Time	22.66	23.00	21.58	21.9		
PLACE	POINTS	BIB	CLASS	TEAM	NAME	RED TIME	BLUE TIME	RED R HDCP	BLUE B HDCP	BEST HDCP	NASTAR MEDAL
1	6	311	S-M3	1-CRN	Ben Smith	23.55	24.29	9.13	10.91	9.13	
2	3	306	S-M3	1-CRN	Chad Martens	24.61	DNF	14.04		14.04	
3	1	310	S-M3	5-TOP	Martin Hischke	26.95	54.06	24.88	146.85	24.88	
	1	309	S-M3	4-TLS	Michael Messimore	47.15	38.65	118.49	76.48	76.48	
	1	308	S-M3	3-OKC	Kevin Roberts	40.88	40.06	89.43	82.92	82.92	
	1	307	S-M3	2-COL	Peter Duchow	41.94	40.25	94.35	83.79	83.79	

	Team	Club
1-CRN	9	100
2-COL	1	76.8
3-OKC	1	76.8
4-TLS	1	76.8
5-TOP	1	76.8
6-OMH	0	0
7-KCS	0	0
8-STL	0	0
9-WCH	0	0

DW - tal
NM - CRM
TH OMH
RT - TOP
JK - COL
H.S. wich.
cy STL
~~RL STL~~
~~Col~~
DRK - KC

SB D	Mens										
7					Handicap	5	5	R Par	B Par		
3					Time	22.66	23.00	21.58	21.9		
PLACE	POINTS	BIB	CLASS	TEAM	NAME	RED TIME	BLUE TIME	RED R HDCP	BLUE B HDCP	BEST HDCP	NASTAR MEDAL
1	7	299	S-M4	4-TLS	Chris Gavin	25.91	25.85	20.06	18.04	18.04	
2	4	297	S-M4	1-CRN	Mike Williams	27.85	26.69	29.05	21.87	21.87	
3	1	302	S-M4	4-TLS	Marcus Makar	34.82	27.41	61.35	25.16	25.16	
	1	300	S-M4	7-KCS	Alan Hood	27.65	31.13	28.13	42.15	28.13	
	1	298	S-M4	3-OKC	Russ Wood	29.87	34.93	38.42	59.50	38.42	
	1	341	S-M4	3-OKC	Harry Dorsey	43.49	39.26	101.53	79.27	79.27	
	1	304	S-M4	3-OKC	Charlie Wood	52.85	61.62	144.90	181.37	144.90	

	Team	Club
1-CRN	4	90
2-COL	0	0
3-OKC	3	81
4-TLS	8	100
5-TOP	0	0
6-OMH	0	0
7-KCS	1	72
8-STL	0	0
9-WCH	0	0

Dwntal
NM-CRN
TH OMH
RT-TOP
JK-COL
H.S. WICH.
Cy-SL
DKR-KC

17-20 Mens

1					Handicap	5	5	R Par	B Par			
3					Time	28.04	29.00	26.7	27.62			
PLACE	POINTS	BIB	CLASS	TEAM	NAME	**RED** TIME	**BLUE** TIME	**RED** R HDCP	**BLUE** B HDCP	**BEST HDCP**	**NASTAR MEDAL**	
1	2	189	M17	3-OKC	Patrick Wine	43.78	42.89	63.97	55.29	55.29		

Team	Club	
1-CRN	0	0
2-COL	0	0
3-OKC	2	100
4-TLS	0	0
5-TOP	0	0
6-OMH	0	0
7-KCS	0	0
8-STL	0	0
9-WCH	0	0

Dw-TuL
NM-CRN
TH OMH
RT-TOP
JK-COL
H.S. Wich.
Cy STL
OKM-KC
STW-OKC

21-29 Mens

7					Handicap	5	5	R Par	B Par		
3					Time	28.04	29.00	26.7	27.62		
						RED	**BLUE**	**RED**	**BLUE**	**BEST**	**NASTAR**
PLACE	POINTS	BIB	CLASS	TEAM	NAME	TIME	TIME	R HDCP	B HDCP	**HDCP**	**MEDAL**
1	7	340	M21	4-TLS	Kris Sellstrom	31.14		16.63	-100.00	-100.00	
2	4	180	M21	7-KCS	Jason Wendt	32.90	31.16	23.22	12.82	12.82	
3	1	178	M21	4-TLS	Phillip Sellstrom	31.41	DNS	17.64		17.64	
	1	176	M21	1-CRN	Jon Springer	DNF	41.48		50.18	50.18	
	1	179	M21	5-TOP	Michael Young	41.79	DNS	56.52		56.52	
	1	181	M21	9-WCH	Mitchell Mears	51.30	44.55	92.13	61.30	61.30	
	1	183	M21	4-TLS	Todd Goodson	55.48	45.94	107.79	66.33	66.33	

	Team	Club
1-CRN	1	72.3
2-COL	0	0
3-OKC	0	0
4-TLS	9	100
5-TOP	1	72.3
6-OMH	0	0
7-KCS	4	90
8-STL	0	0
9-WCH	1	72.3

DW TUL
NM-CRN
TH OMH
RT- TOP
JK-COL
A.S. WICH.
Cy STL
DRK-KC
DAW-OKC

30-34 Mens

7					Handicap	5	5	R Par	B Par			
3					Time	28.04	29.00	26.7	27.62			
PLACE	POINTS	BIB	CLASS	TEAM	NAME	**RED** TIME	**BLUE** TIME	**RED** R HDCP	**BLUE** B HDCP	**BEST HDCP**	**NASTAR MEDAL**	
1	7	167	M30	3-OKC	David Clayton	38.60	39.72	44.57	43.81	43.81		
2	4	166	M30	1-CRN	Charvak Karpe	40.88	40.30	53.11	45.91	45.91		
3	1	172	M30	3-OKC	Ben Stickler	43.20	41.67	61.80	50.87	50.87		
	1	169	M30	1-CRN	Dan Griffith	43.33	44.45	62.28	60.93	60.93		
	1	170	M30	3-OKC	Chase Weeks	43.04	DNS	61.20		61.20		
	1	171	M30	7-KCS	Jeremy Dick	48.99	44.72	83.48	61.91	61.91		
	1	168	M30	7-KCS	Kyle Mueller	59.89	53.53	124.31	93.81	93.81		

Team	Club	
1-CRN	5	90
2-COL	0	0
3-OKC	9	100
4-TLS	0	0
5-TOP	0	0
6-OMH	0	0
7-KCS	2	81
8-STL	0	0
9-WCH	0	0

DW-TUL
NM-CRN
TH OMH
RT- TOP
JK- COL
H.S. WICH.
Cy STL
DW-OKC

35-39 Mens

5					Handicap	5	5	R Par	B Par			
3					Time	28.04	29.00	26.7	27.62			
PLACE	POINTS	BIB	CLASS	TEAM	NAME	**RED** TIME	**BLUE** TIME	**RED** R HDCP	**BLUE** B HDCP	**BEST HDCP**	**NASTAR MEDAL**	
1	10	163	M35	7-KCS	Oleg Stolarsky	29.31	DNF	9.78		9.78		
2	7	161	M35	3-OKC	Chris Rose	DSQ	40.65		47.18	47.18		
3	4	164	M35	9-WCH	David Bosarge	40.49	40.79	51.65	47.68	47.68		
	1	160	M35	1-CRN	Kristopher Sutton	45.55	43.89	70.60	58.91	58.91		
	1	165	M35	3-OKC	Alan Walters	48.04	DNS	79.93		79.93		

Team	Club
1-CRN	1	72
2-COL	0	0
3-OKC	8	90
4-TLS	0	0
5-TOP	0	0
6-OMH	0	0
7-KCS	10	100
8-STL	0	0
9-WCH	4	81

DW - TUL
NM - CRN
TJ OMH
RT - TOP
JK - COL
H.S. WICH.
CJ STL
OKC
JSW - OKC

40-44 Mens

6					Handicap	5	5	R Par	B Par		
3					Time	28.04	29.00	26.7	27.62		
PLACE	POINTS	BIB	CLASS	TEAM	NAME	**RED** TIME	**BLUE** TIME	**RED** R HDCP	**BLUE** B HDCP	**BEST HDCP**	**NASTAR MEDAL**
1	6	153	M40	3-OKC	Todd Whitaker	34.77	33.50	30.22	21.29	21.29	
2	3	154	M40	4-TLS	Evan Elsberry	36.85	DNF	38.01		38.01	
3	1	151	M40	1-CRN	Jeremy Wilson	37.39	38.42	40.04	39.10	39.10	
	1	155	M40	7-KCS	Matthew Phipps	39.44	DNF	47.72		47.72	
	1	156	M40	1-CRN	Chad Martens	40.16	DNF	50.41		50.41	
	1	158	M40	7-KCS	Zachary Wooten	48.06	50.52	80.00	82.91	80.00	

	Team	Club
1-CRN	2	76.5
2-COL	0	0
3-OKC	6	100
4-TLS	3	90
5-TOP	0	0
6-OMH	0	0
7-KCS	2	76.5
8-STL	0	0
9-WCH	0	0

Dw - TUL
NM - CRN
TH OMH.
H.S. WICH.
cy STL
RT - TOP
gK - COL
DRR - KC
jaw - dc

45-49 Mens

10					Handicap	5	5	R Par	B Par					
3					Time	28.04	29.00	26.7	27.62					
						RED	**BLUE**	**RED**	**BLUE**	**BEST**	**NASTAR**			
PLACE	POINTS	BIB	CLASS	TEAM	NAME	TIME	TIME	R HDCP	B HDCP	**HDCP**	**MEDAL**		Team	Club
1	10	144	M45	7-KCS	Kip Tevis	32.24	DNF	20.75		20.75		1-CRN	7	90
2	7	139	M45	1-CRN	Jon Morgan	36.43	36.10	36.44	30.70	30.70		2-COL	0	0
3	4	142	M45	5-TOP	Rett Walters	38.06	37.70	42.55	36.50	36.50		3-OKC	2	64
	1	146	M45	3-OKC	Wayne Brown	38.61	37.96	44.61	37.44	37.44		4-TLS	3	72
	1	140	M45	3-OKC	Kevin Roberts	52.45	38.81	96.44	40.51	40.51		5-TOP	4	81
	1	147	M45	4-TLS	Michael Messimore	44.35	38.87	66.10	40.73	40.73		6-OMH	1	54
	1	149	M45	4-TLS	Darren Aduddell	46.74	44.98	75.06	62.85	62.85		7-KCS	10	100
	1	143	M45	6-OMH	Joseph Rietman	51.39	48.85	92.47	76.86	76.86		8-STL	0	0
	1	141	M45	4-TLS	Dave Kelley	52.05	DNS	94.94		94.94		9-WCH	1	54
	1	145	M45	9-WCH	Charly Graham	62.02	DNS	132.28		132.28				

DW - TUL
NM - CRN
TH OMH
RT - TOP
JK - COL
H.S. WICH.
cy STL
DPR - KC
JEW - OKC

50-54 Mens

15					Handicap	5	5	R Par	B Par					
3					Time	28.04	29.00	26.7	27.62					
						RED	**BLUE**	**RED**	**BLUE**	**BEST**	**NASTAR**			
PLACE	POINTS	BIB	CLASS	TEAM	NAME	TIME	TIME	R HDCP	B HDCP	**HDCP**	**MEDAL**		Team	Club
1	15	130	M50	3-OKC	Russ Wood	34.72	DNF	30.04		30.04		1-CRN	1	54.2
2	12	128	M50	7-KCS	Alan Hood	38.06	39.42	42.55	42.72	42.55		2-COL	1	54.2
3	9	135	M50	3-OKC	Russell Parker	41.78	39.48	56.48	42.94	42.94		3-OKC	32	100
	6	133	M50	3-OKC	Gary Jones	39.48	40.16	47.87	45.40	45.40		4-TLS	3	76.5
	3	127	M50	6-OMH	James Gray	40.81	DNS	52.85		52.85		5-TOP	1	54.2
	1	122	M50	1-CRN	Todd Ingram	41.04	42.78	53.71	54.89	53.71		6-OMH	3	76.5
	1	136	M50	3-OKC	Brad Bertrand	41.39	DNS	55.02		55.02		7-KCS	13	90
	1	129	M50	9-WCH	Larry Branum	43.17	43.40	61.69	57.13	57.13		8-STL	0	0
	1	123	M50	2-COL	Bryan Sprock	45.81	44.93	71.57	62.67	62.67		9-WCH	1	54.2
	1	134	M50	4-TLS	Tom Harrel	45.33	DNS	69.78		69.78				
	1	125	M50	4-TLS	Robert Foster	49.16	50.44	84.12	82.62	82.62				
	1	131	M50	4-TLS	Lewis Moser	52.16	52.21	95.36	89.03	89.03				
	1	137	M50	3-OKC	Todd Cox	58.51	DNS	119.14		119.14				
	1	132	M50	7-KCS	Andrew Kerber	71.94	DNS	169.44		169.44				
	1	126	M50	5-TOP	Gary Rhoades	71.97	DNS	169.55		169.55				

DW - TUL
NM - CRN
TH OMH
RT - TOP
JK - COL
H.S. WICH.
cf STL
DKK - KC
JZW - OKC

55-59 Mens

32					Handicap	5	5	R Par	B Par		
3					Time	28.04	29.00	26.7	27.62		
PLACE	POINTS	BIB	CLASS	TEAM	NAME	**RED** TIME	**BLUE** TIME	**RED** R HDCP	**BLUE** B HDCP	**BEST HDCP**	**NASTAR MEDAL**
1	32	91	M55	7-KCS	David White	28.76	28.61	7.72	3.58	3.58	
2	29	86	M55	2-COL	Steve Ernst	32.52	33.67	21.80	21.90	21.80	
3	26	111	M55	1-CRN	Jerry Luedtke	34.39	34.99	28.80	26.68	26.68	
	23	107	M55	1-CRN	Mike Williams	33.94	35.72	27.12	29.33	27.12	
	20	102	M55	1-CRN	Tom Starr	52.10	36.94	95.13	33.74	33.74	
	17	110	M55	7-KCS	Brian Christensen	36.16	37.08	35.43	34.25	34.25	
	14	119	M55	4-TLS	John Sellstrom	36.62	DNF	37.15		37.15	
	11	89	M55	5-TOP	Rowley Tedlock	37.87	DNS	41.84		41.84	
	8	90	M55	6-OMH	Phil Bintz	38.17	39.70	42.96	43.74	42.96	
	5	113	M55	4-TLS	William Hull	40.34	40.96	51.09	48.30	48.30	
	2	116	M55	4-TLS	Dennis Holt	40.56	41.37	51.91	49.78	49.78	
	1	101	M55	9-WCH	Jack Keltz	40.66	43.54	52.28	57.64	52.28	
	1	105	M55	6-OMH	David Bunn	40.71	DNS	52.47		52.47	
	1	106	M55	7-KCS	Dennis Gredell	41.60	42.23	55.81	52.90	52.90	
	1	96	M55	3-OKC	Dennis Geske	42.62	42.62	59.63	54.31	54.31	
	1	103	M55	3-OKC	Scott Campbell	41.71	42.62	56.22	54.31	54.31	
	1	117	M55	7-KCS	Lance Gockel	43.99	43.21	64.76	56.44	56.44	
	1	87	M55	3-OKC	Ruben Salinas	42.89	50.39	60.64	82.44	60.64	
	1	115	M55	1-CRN	Bruce Snyder	44.38	44.56	66.22	61.33	61.33	
	1	98	M55	6-OMH	Richard Gray	43.29	DNS	62.13		62.13	
	1	114	M55	7-KCS	Richard Parrish	46.64	45.28	74.68	63.94	63.94	
	1	104	M55	4-TLS	Richard Watts	44.55	46.04	66.85	66.69	66.69	
	1	92	M55	8-STL	Paul Snyder	44.72	DSQ	67.49		67.49	
	1	118	M55	1-CRN	George Baxa	44.97	DNF	68.43		68.43	
	1	94	M55	1-CRN	Greg Freese	45.52	DNS	70.49		70.49	
	1	85	M55	1-CRN	Marty Barge	45.82	DNS	71.61		71.61	
	1	121	M55	1-CRN	Dan Fonfara	48.79	DNS	82.73		82.73	
	1	109	M55	4-TLS	Gerald Bradley	49.32	DNS	84.72		84.72	
	1	93	M55	9-WCH	Roger Rufenacht	54.04	53.84	102.40	94.93	94.93	
	1	95	M55	2-COL	Jim Quinn	58.94	DNS	120.75		120.75	
	1	100	M55	8-STL	Ron Acker	76.73	63.72	187.38	130.70	130.70	
	1	97	M55	4-TLS	Cecil Stubblefield	67.63	DNS	153.30		153.30	

	Team	Club
1-CRN	74	100
2-COL	30	81
3-OKC	3	51
4-TLS	24	72
5-TOP	11	64
6-OMH	10	57
7-KCS	52	90
8-STL	2	42.5
9-WCH	2	42.5

DW - TL
NM CRN
TA OMH
RT - TOP
JK - COL
H.S. WICH.
Cy STL
DKK - KC
Dw OKC

60-64 Mens

21					Handicap	5	5	R Par	B Par			
3					Time	28.04	29.00	26.7	27.62			
PLACE	POINTS	BIB	CLASS	TEAM	NAME	**RED** TIME	**BLUE** TIME	**RED** R HDCP	**BLUE** B HDCP	**BEST HDCP**	**NASTAR MEDAL**	
1	21	64	M60	7-KCS	Charles Bockhorn	29.95	31.06	12.17	12.45	12.17		
2	18	69	M60	7-KCS	Alfred Gonzales	DNF	31.08		12.53	12.53		
3	15	72	M60	4-TLS	Robert Russo	31.04	33.65	16.25	21.83	16.25		
	12	62	M60	4-TLS	Chris Gavin	DNF	33.88		22.66	22.66		
	9	59	M60	1-CRN	Craig Lukos	33.37	34.52	24.98	24.98	24.98		
	6	82	M60	4-TLS	Robert Pearson	36.59	35.71	37.04	29.29	29.29		
	3	60	M60	2-COL	Ron Lueck	37.20	37.05	39.33	34.14	34.14		
	1	81	M60	1-CRN	Joe Blakely	38.45	37.81	44.01	36.89	36.89		
	1	61	M60	3-OKC	Elias Walter	39.94	38.29	49.59	38.63	38.63		
	1	76	M60	4-TLS	Johann Skaftson	41.16	38.94	54.16	40.98	40.98		
	1	74	M60	9-WCH	Jim Mears	40.12	DNS	50.26		50.26		
	1	71	M60	1-CRN	Jerry Urwiller	43.60	42.57	63.30	54.13	54.13		
	1	65	M60	9-WCH	Andy Glatt	42.59	42.87	59.51	55.21	55.21		
	1	75	M60	1-CRN	John Sundberg	DSQ	43.36		56.99	56.99		
	1	68	M60	4-TLS	Phil Wiltfong	43.53	43.59	63.03	57.82	57.82		
	1	84	M60	1-CRN	Wayne Springer	DSQ	47.00		70.17	70.17		
	1	88	M60	4-TLS	Mike Hensley	45.75	DNF	71.35		71.35		
	1	70	M60	9-WCH	John Hough	56.75	48.72	112.55	76.39	76.39		
	1	63	M60	6-OMH	Brian Moore	47.40	DNS	77.53		77.53		
	1	78	M60	1-CRN	Glenn Moss	48.21	DNS	80.56		80.56		
	1	83	M60	7-KCS	Rick Miller	60.96	55.07	128.31	99.38	99.38		

Team	Club	
1-CRN	14	81
2-COL	3	68
3-OKC	1	54
4-TLS	36	90
5-TOP	0	0
6-OMH	1	54
7-KCS	40	100
8-STL	0	0
9-WCH	3	68

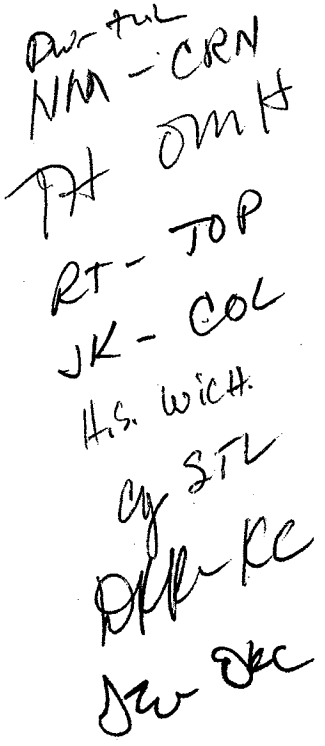

65-69 Mens

23					Handicap	5	5	R Par	B Par		
3					Time	28.04	29.00	26.7	27.62		
PLACE	POINTS	BIB	CLASS	TEAM	NAME	**RED** TIME	**BLUE** TIME	**RED** R HDCP	**BLUE** B HDCP	**BEST HDCP**	**NASTAR MEDAL**
1	23	30	M65	7-KCS	Bill Nees	32.57	33.80	21.99	22.38	21.99	
2	20	28	M65	5-TOP	Don Bohannon	DNF	36.26		31.28	31.28	
3	17	49	M65	9-WCH	Scott Branum	DSQ	37.37		35.30	35.30	
	14	24	M65	1-CRN	John Sedlak	36.43	38.18	36.44	38.23	36.44	
	11	38	M65	7-KCS	Harold Bert	37.01	37.87	38.61	37.11	37.11	
	8	33	M65	1-CRN	Hollis Anderson	38.33	39.66	43.56	43.59	43.56	
	5	26	M65	3-OKC	David Dyer	38.44	39.69	43.97	43.70	43.70	
	2	52	M65	1-CRN	Randy Lowery	39.04	41.44	46.22	50.04	46.22	
	1	31	M65	8-STL	Allen Banjai	40.16	40.64	50.41	47.14	47.14	
	1	41	M65	2-COL	Jack Kramer	42.06	41.23	57.53	49.28	49.28	
	1	45	M65	9-WCH	Bernd Frazier	DSQ	41.92		51.77	51.77	
	1	46	M65	1-CRN	Steve Meyer	41.06	DNS	53.78		53.78	
	1	57	M65	7-KCS	Harry Hauschild	44.31	43.47	65.96	57.39	57.39	
	1	40	M65	1-CRN	Jim Crook	42.51	DNS	59.21		59.21	
	1	50	M65	1-CRN	Nick McElvain	49.87	45.75	86.78	65.64	65.64	
	1	37	M65	5-TOP	Stan Stegelman	47.28	46.64	77.08	68.86	68.86	
	1	27	M65	4-TLS	Ron Lewis	45.83	DNS	71.65		71.65	
	1	36	M65	4-TLS	John Sieler	59.54	54.45	123.00	97.14	97.14	
	1	29	M65	6-OMH	David Burden	54.81	56.58	105.28	104.85	104.85	
	1	25	M65	2-COL	Bob Bayless	55.99	DNS	109.70		109.70	
	1	42	M65	3-OKC	Richard Stacey	DSQ	59.54		115.57	115.57	
	1	39	M65	9-WCH	Max Marsh	59.50	DNS	122.85		122.85	
	1	34	M65	2-COL	Jim Henley	63.66	DNS	138.43		138.43	

	Team	Club
1-CRN	27	90
2-COL	3	57
3-OKC	6	64
4-TLS	2	51
5-TOP	21	81
6-OMH	1	42.5
7-KCS	35	100
8-STL	1	42.5
9-WCH	19	72

DW - TUL
NM - CRN
TH OMH
RT - TOP
JK - COL
H.S. WICH.
Ly STL
DHK - KC
JRW OKC

70-74 Mens

11					Handicap	5	5	R Par	B Par					
3					Time	28.04	29.00	26.7	27.62					
						RED	**BLUE**	**RED**	**BLUE**	**BEST**	**NASTAR**			
PLACE	POINTS	BIB	CLASS	TEAM	NAME	TIME	TIME	R HDCP	B HDCP	**HDCP**	**MEDAL**		Team	Club
1	11	11	M70	3-OKC	Charles Wood	33.55	33.81	25.66	22.41	22.41		1-CRN	2	68
2	8	16	M70	9-WCH	Herbert Schnoetzinger	34.05	35.36	27.53	28.02	27.53		2-COL	1	54
3	5	18	M70	4-TLS	Lee Benest	39.43	39.86	47.68	44.32	44.32		3-OKC	11	100
	2	12	M70	4-TLS	Bill Fessler	44.42	41.57	66.37	50.51	50.51		4-TLS	8	85.5
	1	13	M70	5-TOP	Steve Suchsland	40.41	DNF	51.35		51.35		5-TOP	2	68
	1	9	M70	1-CRN	Ken Howell	41.25	DNS	54.49		54.49		6-OMH	1	54
	1	22	M70	4-TLS	Jim Dominy	45.80	43.19	71.54	56.37	56.37		7-KCS	0	0
	1	10	M70	2-COL	Glen Jungmeyer	43.14	DNS	61.57		61.57		8-STL	0	0
	1	19	M70	5-TOP	Bill Shoemaker	45.24	DSQ	69.44		69.44		9-WCH	8	85.5
	1	20	M70	6-OMH	Andy Rabick	49.30	DNS	84.64		84.64				
	1	21	M70	1-CRN	Larry Caldwell	50.03	DSQ	87.38		87.38				

DW - TUL
NM - CRN
TH OMH
RT - TOP
JK - COL
H.S. WICH
cy STL
DRK - KC
JW - OK

75-79 Mens

7					Handicap	5	5	R Par	B Par			
3					Time	28.04	29.00	26.7	27.62			
PLACE	POINTS	BIB	CLASS	TEAM	NAME	**RED** TIME	**BLUE** TIME	**RED** R HDCP	**BLUE** B HDCP	**BEST HDCP**	**NASTAR MEDAL**	
1	7	1	M75	1-CRN	Wayne Simpson	34.04	34.58	27.49	25.20	25.20		
2	4	5	M75	8-STL	William Hayes	35.28	36.40	32.13	31.79	31.79		
3	1	2	M75	4-TLS	Gene Elsberry	37.75	68.90	41.39	149.46	41.39		
	1	8	M75	1-CRN	Dave Camper	40.32	41.45	51.01	50.07	50.07		
	1	6	M75	1-CRN	Ross Greathouse	43.61	41.99	63.33	52.03	52.03		
	1	4	M75	6-OMH	Elvin Siebert	53.87	52.62	101.76	90.51	90.51		
	1	7	M75	4-TLS	Frank Sommers	51.60	DNS	93.26		93.26		

Team	Club	
1-CRN	9	100
2-COL	0	0
3-OKC	0	0
4-TLS	2	81
5-TOP	0	0
6-OMH	1	72
7-KCS	0	0
8-STL	4	90
9-WCH	0	0

JW - OKC
DW - TUL
NM - CRN
TH OMH
RT - TOP
JR - COL
H.S. WICH.
CA STL

80-84 **Mens**

0					Handicap	5	5	R Par	B Par				
3		NO Racers			Time	28.04	29.00	26.7	27.62				
						RED	**BLUE**	**RED**	**BLUE**	**BEST**	**NASTAR**		
PLACE	POINTS	BIB	CLASS	TEAM	NAME	TIME	TIME	R HDCP	B HDCP	**HDCP**	**MEDAL**		Team Club
												1-CRN	0
												2-COL	0
												3-OKC	0
												4-TLS	0
												5-TOP	0
												6-OMH	0
												7-KCS	0
												8-STL	0
												9-WCH	0

DW-TUL
HM-CRN
TH OMH
RT-TOP
JK-COL
H.S. WICH.
Cy STL
DKK-KC
JW OKC

85-89 **Mens**

0
3

NO Racers

			Handicap	5	5	R Par	B Par		
			Time	28.04	29.00	26.7	27.62		
				RED	**BLUE**	**RED**	**BLUE**	**BEST**	**NASTAR**
PLACE	POINTS	BIB CLASS TEAM	NAME	TIME	TIME	R HDCP	B HDCP	**HDCP**	**MEDAL**

Team	Club
1-CRN	0
2-COL	0
3-OKC	0
4-TLS	0
5-TOP	0
6-OMH	0
7-KCS	0
8-STL	0
9-WCH	0

DW - TUL
NM - CRM
TH OM LH
RT - TOP
GIL - COL
H.S. WICH.
CY STL
DKR - ICC